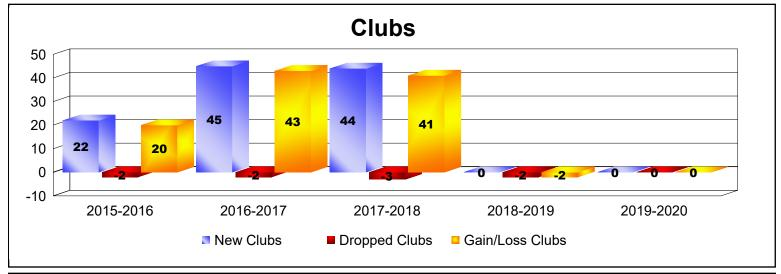
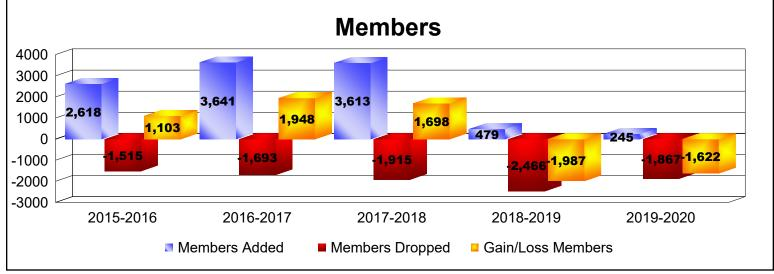
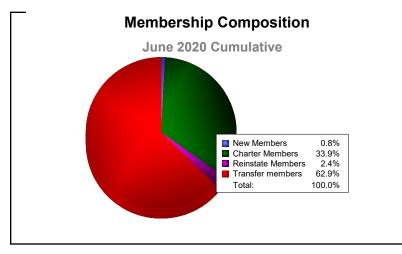
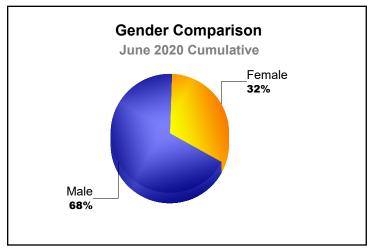
District 381 As of June 2020 Cumulative

Year	New Clubs	Dropped Clubs	Gain/ Loss Clubs	New Members	Charter Members	Reinstate Members	Transfer Members	Total Member Added	Total Members Dropped	Gain/ Loss Members
2015-2016	22	-2	20	1752	810	10	46	2618	-1515	1103
2016-2017	45	-2	43	1770	1752	14	105	3641	-1693	1948
2017-2018	44	-3	41	1935	1586	22	70	3613	-1915	1698
2018-2019	0	-2	-2	284	67	1	127	479	-2466	-1987
2019-2020	0	0	0	2	83	6	154	245	-1867	-1622
Average	22	-2	20	1149	860	11	100	2119	-1891	228









MBR0065 Page 1 of 1 7/7/2020 3:43:18AM